

11 Benjamin Boulevard • Manahawkin, NJ 08050 • Phone: 732-382-1234

Michael Tartaro

Job Address: 129 Glendale Dr Ewing Township, NJ 08618

Print-date:

2-19-2021

Model: Custom Argyle Two-Story - Homestead Series - 27'4" x 27'

Floor Plan Description: 3 Bedrooms and 1.5 Bath Two-Story Home - 1,476 sf. Living Area

Included in Proposal:

Foundation: Superior Walls 4' crawl space foundation with crushed stone and sump pump and pit in crawl space. 2" sprayfoam in underbelly of home.

HVAC:

- Two-Zone furnace forced hot air system
- 13 S.E.E.R A/C condenser
- 10-year warranty

Electrical:

- 200 amp service
- TV jacks in all rooms
- Phone jack
- Overhead electric

Plumbing:

- · Tankless gas water heater
- · PEX hot and cold-water lines
- · Water and sewer lines from curb to home
- · One exterior hose bib

Front Deck: 4' x 6' pressure treated wood - structure, decking, straight stairs, railings, with a shed roof.

Side Deck: 4' x 4' pressure treated wood - structure, decking, straight stairs, and railings.

Rear Deck: 8' x 8' pressure treated wood - structure, decking, straight stairs, and railings.

Interior: Provide and install upgraded "Design Element" LVP plan flooring.

Exterior: 4" standard lap siding, shutters on front windows, 30-year architectural shingles on roof, 4" white gutters with leaders and splash blocks provided by and installed by Phoenix.

Miscellaneous: Dumpster, Port-o-John, Cleaners.

Warranties and Plans: 1-year Ritz-Craft manufacturer's warranty, 2/10 Home Buyers Warranty, 1-year Phoenix sitework warranty, and Stamped building plans for modular home.

Homestead Series Specifications: Refer to the attached specification list.

Total Turn-Key Cost: \$ 247,462 Material Surcharge as of 2/17/21 (\$9.85 psf.): \$ 14,893 Total Turn-Key Cost Including Material Surcharge: \$ 262,355

Not included in Proposal:

- Engineer or Architectural work or fees
- · Surveyor work or fees
- Permits, COAH fees or County soil fees
- CAFRA work or fees
- · Demolition and clearing of the lot
- · Landscaping and final grading
- · Driveway, walkway, or sidewalk
- Septic system and well water system installation
- Roof over rear and side decks
- Slab in crawlspace
- Garage
- Kitchen and Laundry Appliances
- Energy Star
- Fire Sprinkler System

Attached Files:

Price Quotes: All prices quoted on this proposal are valid for 14 days from the date stated on the top of the proposal. This turn-key pricing is subject to change without notice due to any future lumber and material surcharges imposed by the manufacturer until the contract is signed and release of production deposit is received.

* * * * *

We believe the foregoing correctly sets forth our understanding. If you find the foregoing terms acceptable, please acknowledge by signing this Proposal below.

Signature			
Print Name:			
Date:			



HOMESTEAD SERIES PA-2020

INTERIOR

- 8 foot sidewalls (8'6" option available)
- Smooth finish 1/2" drywall throughout all rooms (including closets)
- Smooth finish 5/8" drywall ceilings throughout
- Primed drywall walls and ceiling (one coat white primer)
- Full-tape finished drywall ceiling wall joint
- White Colonial molding package
- White wood window and door jambs
- White 6-panel doors with (3) mortised hinges
- 2/8 interior doors in all bedrooms and utility
- Nickel or Bronze lever locksets and hinges (includes privacy locks on all bedrooms and baths)
- Brushed Nickel door stop bumpers on all doors
- Shaw 25 oz. carpet installed in bedrooms, living room and hall
- Vinyl floor coverings in foyer, kitchen, baths, and utility
- 12" rail wire shelves in all closets with "easy glide" hanger rails
- (3) 16" tight mesh wire shelving in pantry or linen
- Nickel or Bronze hanging light in breakfast room and dining room (includes J-box and switch)

EXTERIOR AND CONSTRUCTION

- 2x10 Floor joists @ 16" O.C with double rail at load bearing sides
- Floor joist support at marriage wall per calculated fastening schedule
- 2x6 exterior walls @ 24" O.C. (16" O.C. option available)
- 7/16" OSB sheathing on all exterior walls
- 5/8" (nominal) OSB floor decking T&G
- 2x4 Interior partition walls @ 24" O.C.
- Double marriage walls 8" (2x4) @ 24" O.C. (16" O.C. for two story plans only)
- One and Two Story plans include 6/12 pitch, 24" O.C. trusses (40#)
- Story and a half plans include 10/12 pitch, 24" O.C. trusses (40#)
- 7/16" OSB roof sheathing with H-clips
- PlyDry® shingle underlayment with ice shield
- 30 year architectural shingles
- Shingle-over roof vent (shipped loose)
- 12" solid overhangs on front and rear with vented soffit
- 12" vented overhangs on gable ends with vented soffit
- 6" aluminum fascia over 2x6 (for solid gutter mounting)
- Vinyl SH thermopane Low-e windows with screens and bottom tilt sash
- 2/8 or 3/0 x 6/8 ThermaTru Fiberglass front and rear door with peep and composite jambs
- Door pans under all exterior doors
- Nickel or Bronze KwikSet® Smart Key exterior locksets
- Exterior light at front and rear door (White or Black)
- 4x4 or 5x5 lap siding (.040 Thickness)

MISC

- Story and a half and Two Story plans include angled half wall with wood cap and wall mounted hand rail
- Ten-year structural warranty
- Panel box is dropped to basement area
- Panel box is installed on first floor crawl space models

UTILITIES

- HVAC boots and floor registers—central return air grill
- Full-size 200amp main service with circuit breaker protection
- GFI protection for two exterior receptacles (one front and one rear)

- PVC drain lines and PEX water lines stubbed through floor
- Plumbing for washer and wire for gas dryer or elec. dryer
- Wire and plumb for dishwasher
- Combination Smoke/CO Detectors or (1) Smoke and (1) C.O.
 Detectors per location if suitable for floor plan
- · Water shut-off valves throughout
- 2014 NEC Requirements
- Nickel or Bronze ceiling lighting in bedrooms, hallway, and Utility
- · Front door chime

KITCHEN

- Legacy Crafted Cabinets "Homestead Construction" 5 pc.
 Shaker Maple Cabinetry with cabinet pulls (5 standard colors)
- Includes soft close full access drawer guides
- Matching crown molding on overhead cabinets
- Laminate countertops with self edge and 4" backsplash
- Double bowl stainless steel sink
- · High arc brushed faucet
- 36" wide refrigerator openings
- Wired for electric or gas range and GFI wired kitchen receptacles
- (5) LED recessed can lights in Kitchen

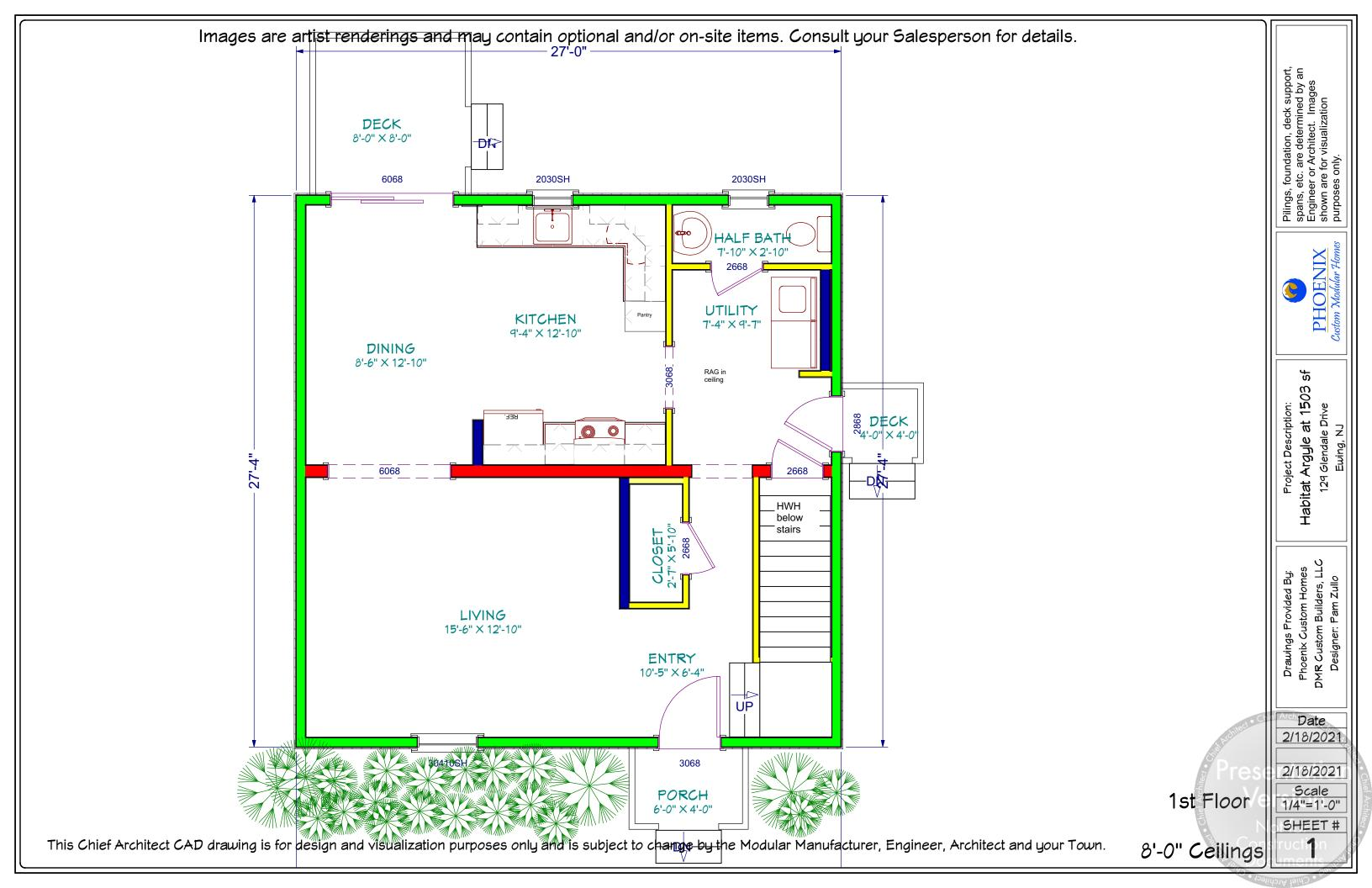
BATHS

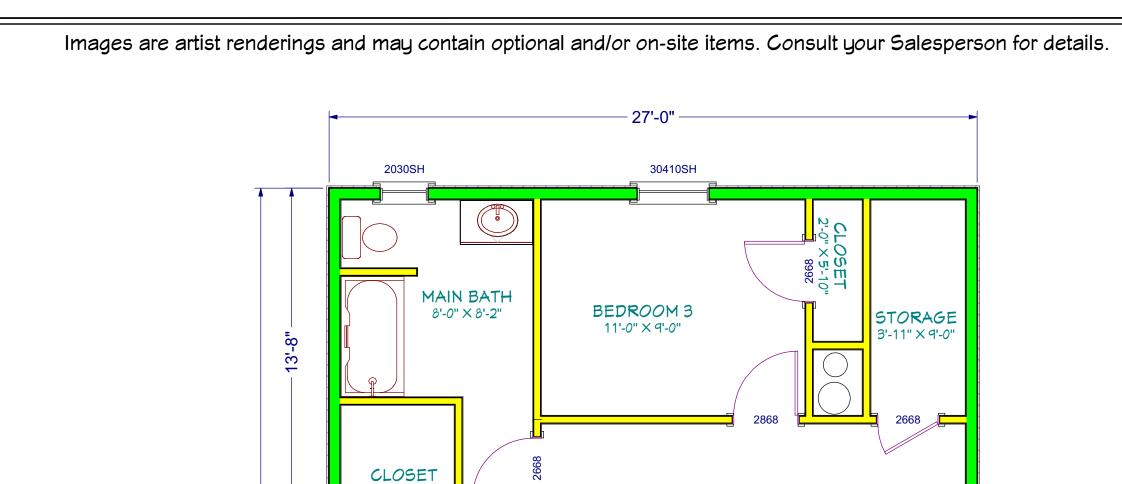
- Legacy Crafted Cabinets "Homestead Construction" 5 pc
 Shaker Maple cabinetry with cabinet pulls (5 standard colors)
- Includes soft close full access drawer guides
- Comfort height vanity with cubby storage Master bath
- Fiberglass tubs (with pop-up drain assemblies) and showers in all baths
- · Nickel or Bronze center-set lav faucets
- · Nickel or Bronze shower and tub faucets
- Porcelain vanity bowls in all baths with pop-up drain assemblies
- · GFI wired bath receptacles
- · Power vent ceiling fans with light in each bath
- 1-1/2" Wood Mirror Frame (matches vanity cabinet species & finish)
- Nickel or Bronze 3-bulb vanity lights
- 1.6 gallon porcelain elongated bowl toilets
- Finished drywall flange around tubs and showers

INSULATION

- R-30 Blown-in insulation with vapor barrier in ceiling
- R-19 fiberglass batt insulation (6") with vapor barrier in sidewalls
- Basement entry walls standard with R-11 insulation
- Foam gaskets on all exterior wall receptacles and switches
- Rated sealant tape around windows to stop air infiltration
- Caulked seams on exterior sheathing
- · Foam gasket at marriage wall perimeter
- Insulated headers over windows and doors
- Air infiltration barrier wrap

At Ritz-Craft we are constantly searching for new and better ways to build homes. We reserve the right to change product brands and adjust plans or prices without prior notice and without incurring obligations.





4'-8" × 4'-3"

MASTER BDRM

11'-9" X 12'-10"

2668

27'-4"

13'-8"



503 sf PH

Project Description:
Habitat Argyle at 1503 s
129 Glendale Drive
Ewing, NJ

Drawings Provided By: Phoenix Custom Homes DMR Custom Builders, LLC Designer: Pam Zullo

Date 2/18/2021

2/10/202

2/18/2021

Scale 1/4"=1'-0" SHEET #

6/12 Roof

2nd Floor

CLOSE:

BEDROOM 2

9'-11" X 12'-10"





Images are artist renderings and may contain optional and/or on-site items. Consult your Salesperson for details.



Pilings, foundation, deck support, spans, etc. are determined by an Engineer or Architect. Images shown are for visualization purposes only.

PHOENIX
Custom Modular Hom

Project Description: Habitat Argyle at 1503 sf 129 Glendale Drive

Drawings Provided By: Phoenix Custom Homes DMR Custom Builders, LLC Designer: Pam Zullo

Arch Date 2/18/2021

2/18/2021

Scale

SHEET#

5

This Chief Architect CAD drawing is for design and visualization purposes only and is subject to change by the Modular Manufacturer, Engineer, Architect and your Town.

Images are artist renderings and may contain optional and/or on-site items. Consult your Salesperson for details.



Pilings, foundation, deck supp spans, etc. are determined by Engineer or Architect. Images shown are for visualization

PHOENIX stom Modular Home.

Habitat Argyle at 1503 sf 129 Glendale Drive

nix Custom Homes ustom Builders, LLC ilaner: Pam Zullo

Arch Date 2/18/2021

2/18/2021

Scale

SHEET#

This Chief Architect CAD drawing is for design and visualization purposes only and is subject to change by the Modular Manufacturer, Engineer, Architect and your Town.

Images are artist renderings and may contain optional and/or on-site items. Consult your Salesperson for details.



spans, etc. are determined by Engineer or Architect. Images shown are for visualization purposes only.

PHOENIX
Justom Modular Homes

Habitat Argyle at 1503 sf 129 Glendale Drive

x Custom Homes + Stom Builders, LLC | Stom Builders, LLC | Stom Zullo | Stom Zullo

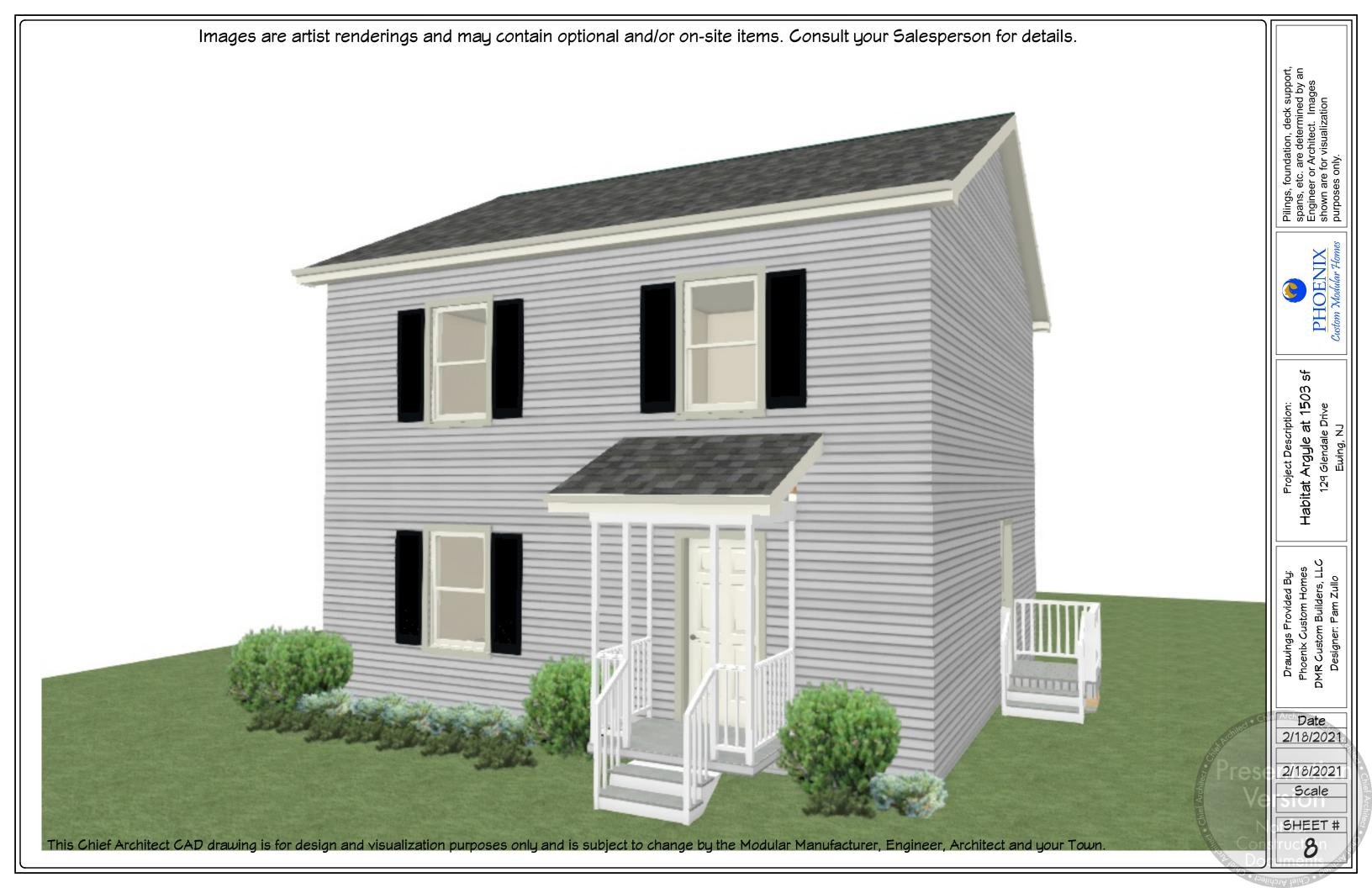
Arch Date 2/18/2021

2/18/2021

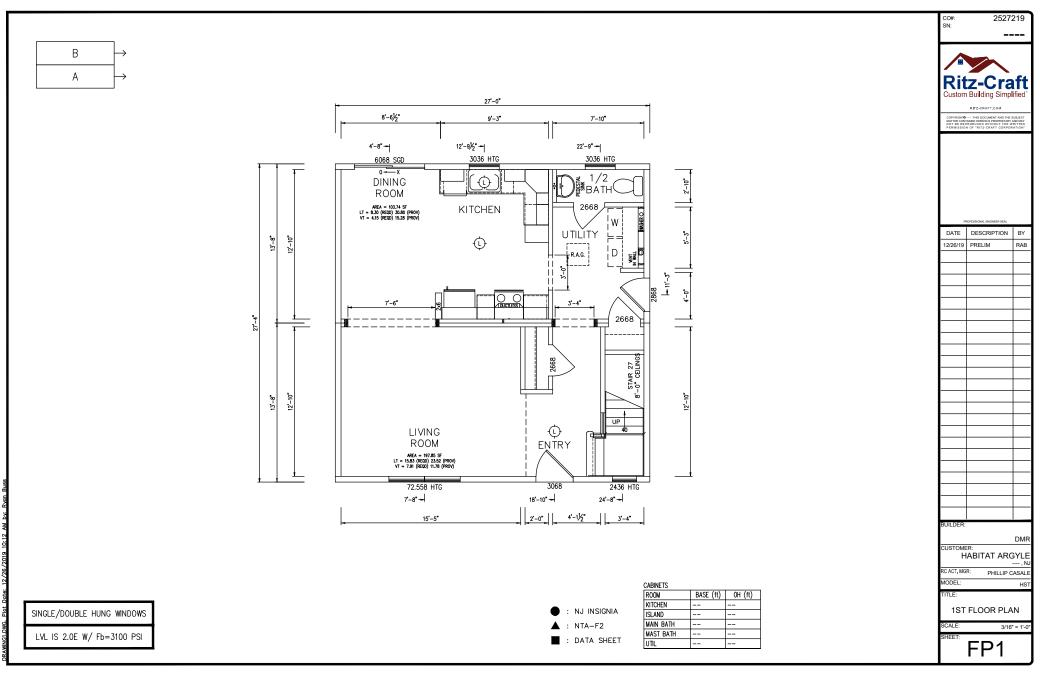
Scale

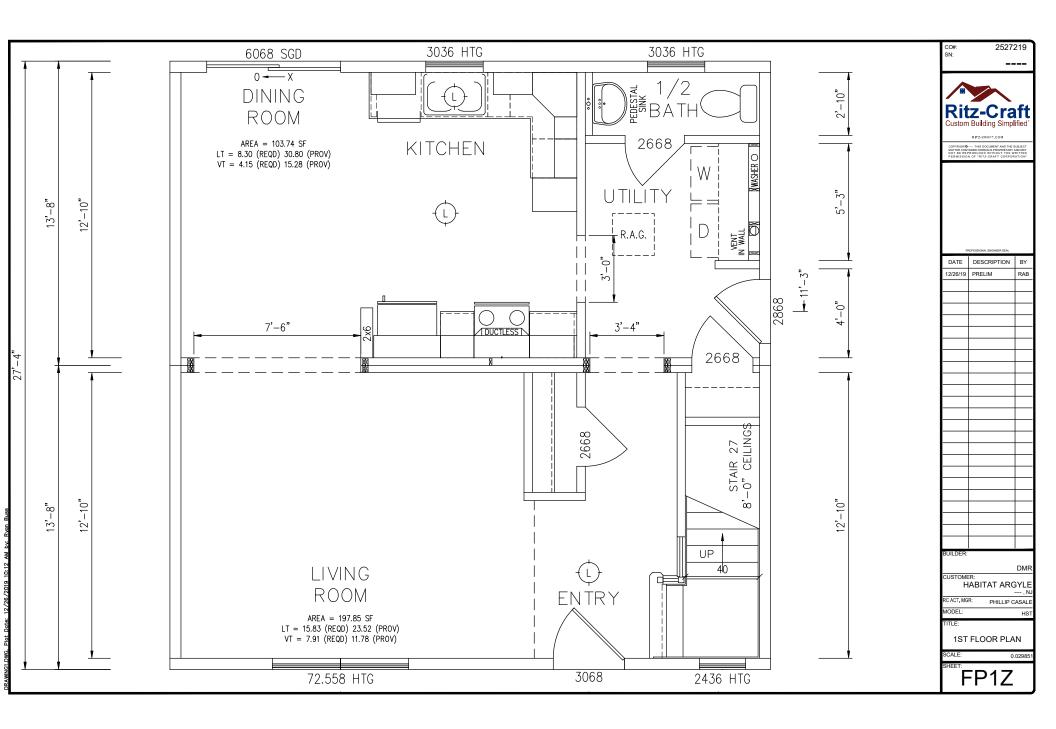
SHEET#

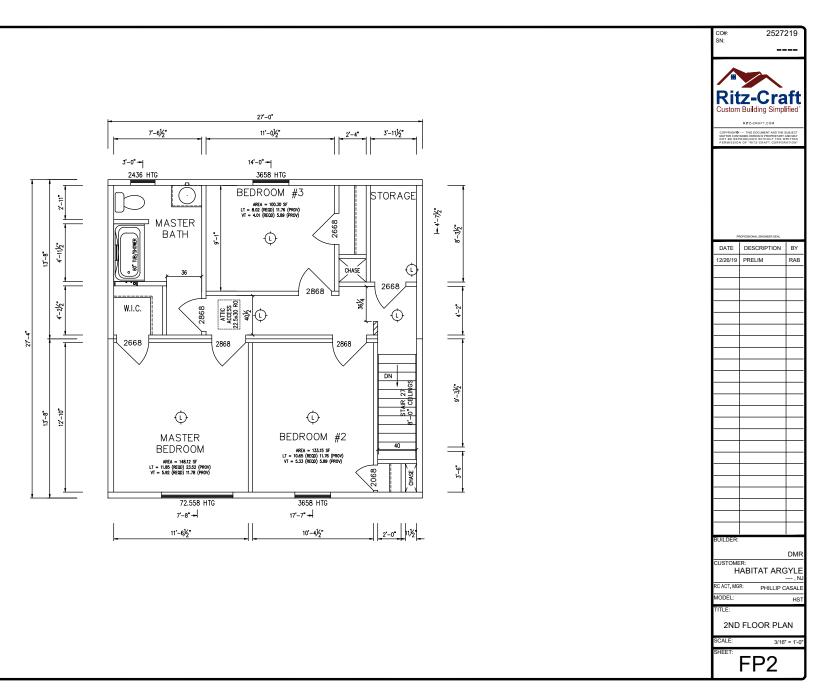
This Chief Architect CAD drawing is for design and visualization purposes only and is subject to change by the Modular Manufacturer, Engineer, Architect and your Town.











Plot Date: 12/26/2019 10:12 AM by: Rvan Buss

